Art sheets

Parents, consider the following when helping your young artist create their final masterpiece:

- Only use crayons.
- Choose a drawing sheet or a coloring sheet.
 - If your child chooses a <u>coloring sheet</u>:
 - Suggest they go over the lines with a crayon before coloring inside the lines.
 - When coloring, encourage them to add details or use multiple colors.
 - If your child chooses a drawing sheet:
 - · Check out the list of ideas on page 2.
 - Be sure their drawing is original (no cartoon characters, superheroes, sports teams, logos, etc.).
 - Be sure your child draws just one item (car, butterfly, flower, etc.) inside the box.
- Leave the background white and use at least two different crayon colors.
- Colorings and drawings must be your child's original artwork and should not contain any logos, characters, sports teams, or other materials that may infringe upon the rights of others or be considered negative content.
- Your child's coloring or drawing may not include any words, phrases, names or other text.
- Do not include your child's name, initials, age or any other identifying information inside the box on the art sheet.

When your young artist is done:

- Scan or take a well-lit picture of their drawing sheet or coloring sheet.
- Complete the <u>online submission form</u> where you will upload your young artist's drawing sheet or coloring sheet as part of your submission.





Balloons

Airplane



Backpack





Barn





Basketball

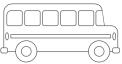
Car



Bird

Birthday cake





Bus

Butterfly



Cat



Cow



Dog



Duck



Fish



Flower



Football



Frog



Guitar



Heart



Horse



Rainbow

House



Robot

Icedream™





Rocket



Kite



Sailboat




Soccer ball



Star



Train



Tree



Truck





Turtle






Drawing sheet

Kid's name:	Age:
Jsing crayons only, draw one thing in the square a	nd leave the background white



Kid's name:	Δσρ.

Using crayons only, finish drawing and coloring the airplane (Start by drawing on top of the lines)





Kid's name:	Age:
itid 5 flaffic.	Age.


Using crayons only, finish drawing and coloring the backpack (Start by drawing on top of the lines)





Kid's name:	Age:
-------------	------

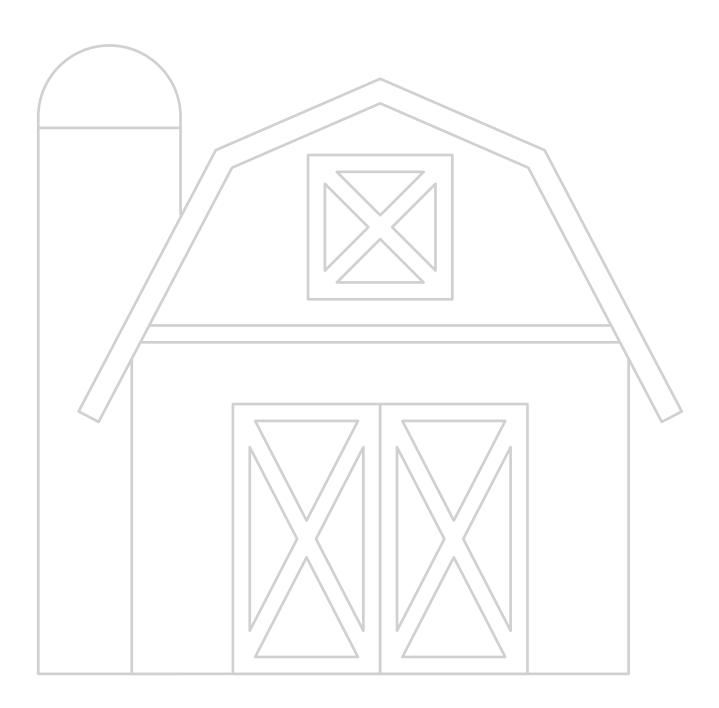
Using crayons only, finish drawing and coloring the balloons (Start by drawing on top of the lines)





Kid's name:	Age:
-------------	------

Using crayons only, finish drawing and coloring the barn (Start by drawing on top of the lines)





Kid's name:	Age:	


Using crayons only, finish drawing and coloring the basketball (Start by drawing on top of the lines)





Kid's name:	Age:
Niu 3 Haille.	Age.

Using crayons only, finish drawing and coloring the bird (Start by drawing on top of the lines)





Kid's name:	Age:
itia o fiarito.	A Sport


Using crayons only, finish drawing and coloring the birthday cake (Start by drawing on top of the lines)





Kid's name:	Age:


Using crayons only, finish drawing and coloring the bus (Start by drawing on top of the lines)





Kid's name:	Age:


Using crayons only, finish drawing and coloring the butterfly (Start by drawing on top of the lines)





Kid's name:	Age:
-------------	------


Using crayons only, finish drawing and coloring the car (Start by drawing on top of the lines)





Kid's name:	A a o
Kius name:	Age:


Using crayons only, finish drawing and coloring the cat (Start by drawing on top of the lines)





Kid's name:	Age:	


Using crayons only, finish drawing and coloring the cow (Start by drawing on top of the lines)





Kid's name:	Age:


Using crayons only, finish drawing and coloring the dog (Start by drawing on top of the lines)





Kid's name:	Age:
-------------	------


Using crayons only, finish drawing and coloring the duck (Start by drawing on top of the lines)





Kid's name:	Age:
itia o fiarijo.	7,50.


Using crayons only, finish drawing and coloring the fish (Start by drawing on top of the lines)





Kid's name:	Δσο•
Niu s name:	Age:


Using crayons only, finish drawing and coloring the flower (Start by drawing on top of the lines)





Kid's name:	Age:
Marie.	750.


Using crayons only, finish drawing and coloring the football (Start by drawing on top of the lines)





Kid's name: A	ge:
---------------	-----

Using crayons only, finish drawing and coloring the frog (Start by drawing on top of the lines)





Kid's name:	Age:


Using crayons only, finish drawing and coloring the guitar (Start by drawing on top of the lines)





Kid's name:	Age:	


Using crayons only, finish drawing and coloring the heart (Start by drawing on top of the lines)





Kid's name:	Age:
-------------	------

Using crayons only, finish drawing and coloring the horse (Start by drawing on top of the lines)





Kid's name:	Age:
Using crayons only, finish drawing and coloring the house (Start by drawing on top of the lines)	



Kid's name:	Age:
-------------	------

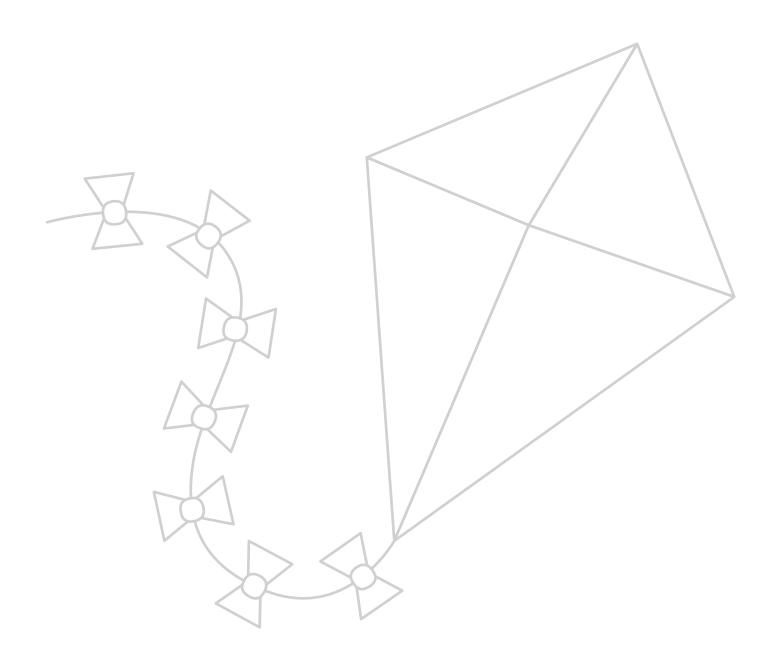
Using crayons only, finish drawing and coloring the icedream $^{\text{TM}}$ (Start by drawing on top of the lines)





Kid's name:	Age:	

Using crayons only, finish drawing and coloring the kite (Start by drawing on top of the lines)





Kid's name:	Age:
-------------	------


Using crayons only, finish drawing and coloring the lion (Start by drawing on top of the lines)





Kid's name:	Age:
-------------	------


Using crayons only, finish drawing and coloring the rainbow (Start by drawing on top of the lines)





Kid's name:	Age:
-------------	------


Using crayons only, finish drawing and coloring the robot (Start by drawing on top of the lines)





Kid's name:	Age:
itia 5 fiarric.	750.


Using crayons only, finish drawing and coloring the rocket (Start by drawing on top of the lines)





Kid's name:	Age:
Mante.	Ago.

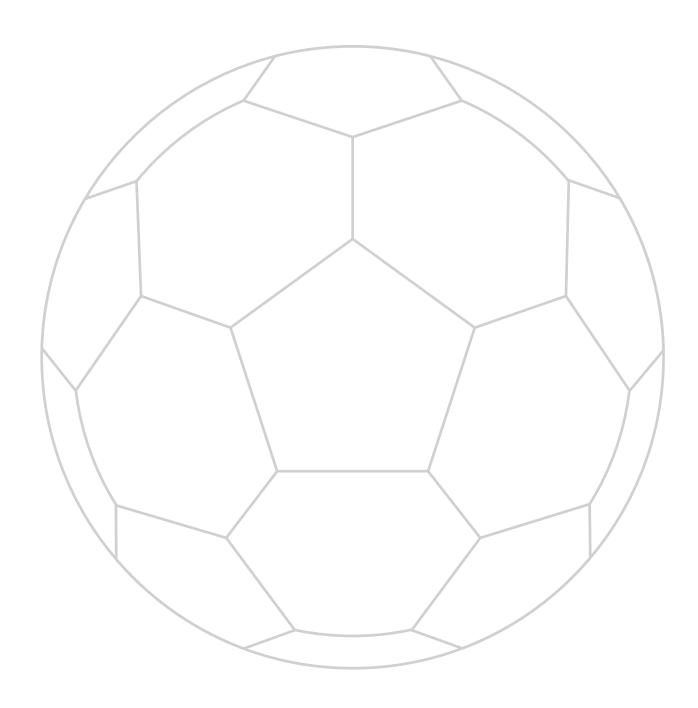
Using crayons only, finish drawing and coloring the sailboat (Start by drawing on top of the lines)





Kid's name:	Age:
itia o marrio.	7.50.

Using crayons only, finish drawing and coloring the soccer ball (Start by drawing on top of the lines)





Kid's name:	Age:
-------------	------


Using crayons only, finish drawing and coloring the star (Start by drawing on top of the lines)





Kid's name:	Age:
Kiu s Haille.	Age.


Using crayons only, finish drawing and coloring the train (Start by drawing on top of the lines)





Kid's name:	Age:
-------------	------


Using crayons only, finish drawing and coloring the tree (Start by drawing on top of the lines)





Kid's name:	Age:
-------------	------

Using crayons only, finish drawing and coloring the truck (Start by drawing on top of the lines)





Kid's name:	Age:
itia o marrio.	7.50.

Using crayons only, finish drawing and coloring the turtle (Start by drawing on top of the lines)

